


# FY 23-24 Budget Summary\* (in millions)

	FY 2022-23	FY 2023-24 Maintenance of Effort	Change from FY 22-23 Approved to FY 23-24 MOE	
	Approved Budget	(MOE) Budget	Amount	Percentage
Appropriations	\$1,062.78	\$1,084.23	\$21.45	2.02%
Revenue	\$882.28	\$893.11	\$10.83	1.23%
<b>Net County Cost</b>	\$180.50	\$191.12	\$10.62	5.89%
FTE-Mgmt	756.65	774.99	18.34	2.42%
FTE-Non-Mgmt	1,090.31	1,089.47	-0.84	-0.08%
Total FTE	1,846.96	1,864.46	17.50	0.95%

<sup>\*</sup> MOE Budget Appropriation includes Vector Control (\$8.03M) & EMS Special District (\$25.83M) = \$33.86M; IGT = \$30.7M; and Measure A (non-AHS) = \$43.81M Change in HCSA FTE (Full-Time Equivalents) by department: OAD (+16.50); ACBH (+1.01); Environmental Health (0.00); Public Health (-0.01)



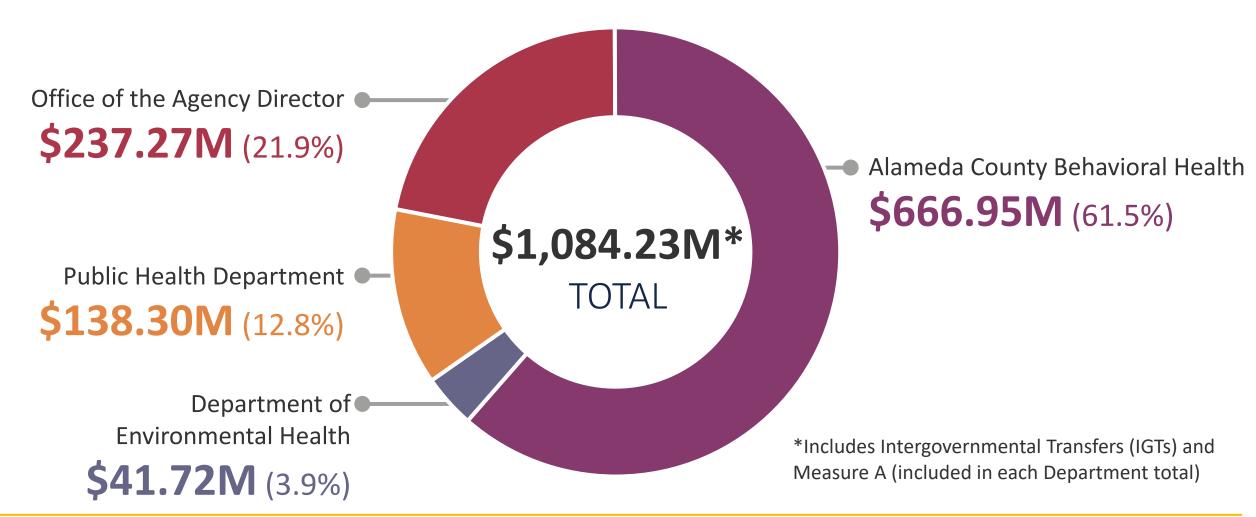
# Major Components of Net County Cost (NCC) Change (in millions)

Component	NCC Change
Salary & Employee Benefits Cost-of-Living Adjustments	\$7.23M
Community-Based Organization (CBO) Cost-of-Living Adjustments	\$1.86M
Alameda Health System CBO Cost-of-Living Adjustments	\$1.74M
County Counsel Charges	\$0.14M
Internal Service Funds (ISF) Adjustments	\$0.11M
Revenue Adjustments	(\$0.46M)



\$10.62M

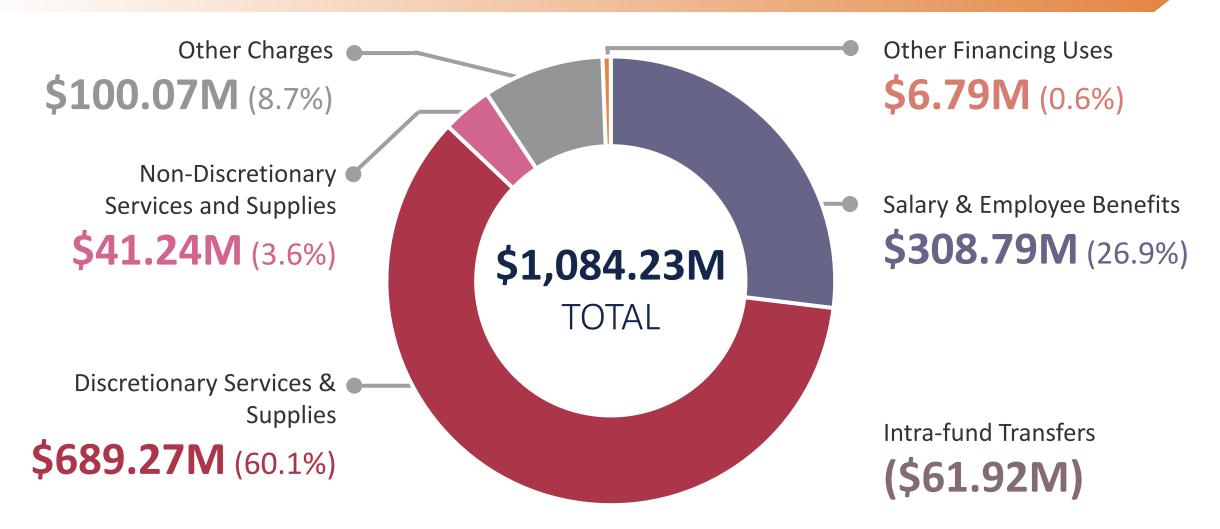
# **Appropriation by Department**



**Environmental Health** 

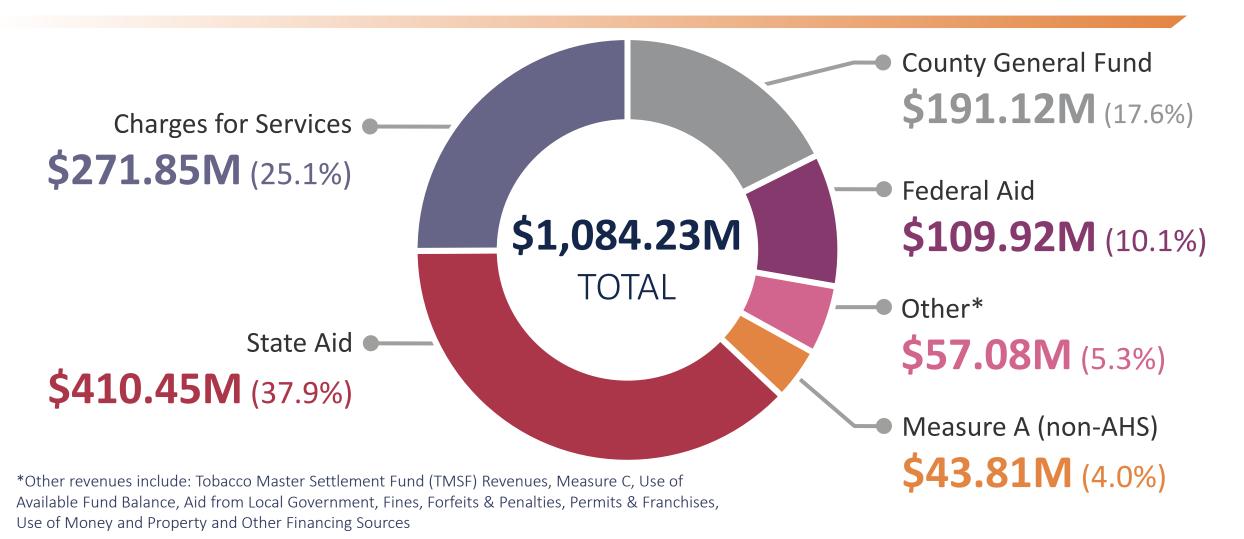


# **Total Appropriation by Major Object**



**Environmental Health** 

### **Total Financing by Source**





### **VISION**

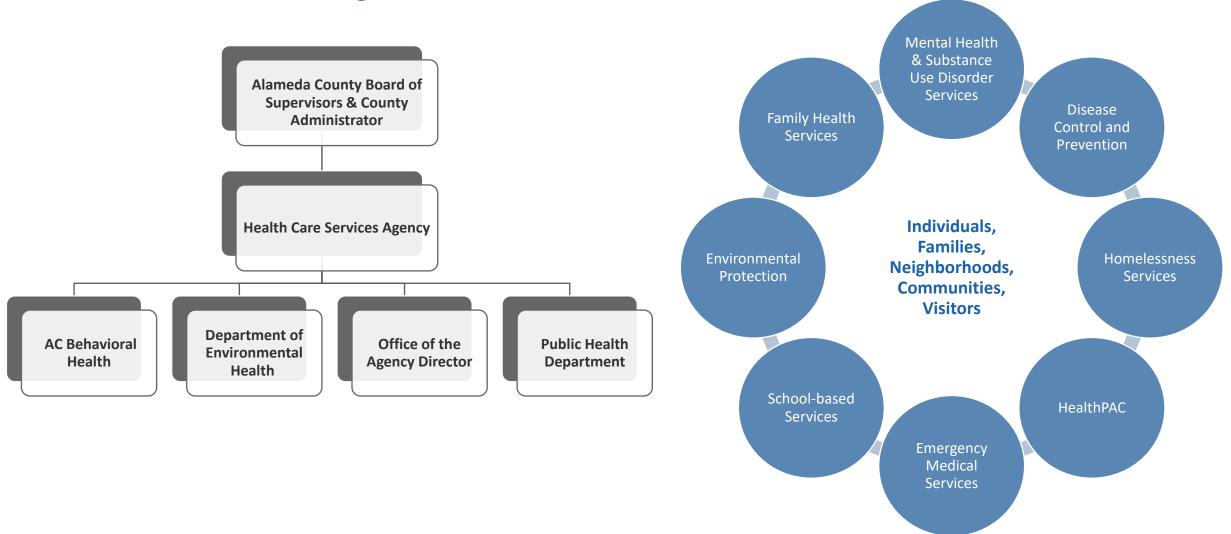
All Alameda County residents live healthy and fulfilling lives.

### **MISSION**

Achieve health equity by working in partnership to provide high quality services, foster safe and healthy communities, and promote fair and inclusive opportunities for all residents.

#### How we are organized

#### Some of the ways we serve the community



# Vision 2026 Alignment

**V2026 10X Goals:** Health Care for All, Eliminate Poverty/Hunger, Employment for All, Crime Free County

V2026 Shared Vision: Thriving and Resilient Population, Safe and Livable Communities, Healthy Environment, Prosperous and Vibrant Economy





Behavioral Health

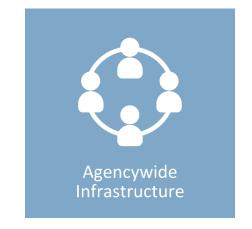














### Mandated & Discretionary Services

#### **Mandated**

**Body Arts safety** Chronic Disease Prevention & Control Communicable Disease Control & Prevention Early and Periodic Screening, Diagnostic and Treatment (EPSDT) Services **Emergency Medical Services Environmental Complaints Epidemiological Investigations** Family Planning Services Food/Water/Recreational Safety Hazardous Materials/Waste Management Health Education Health Officer **Indigent Health** Land Use/Septic Maternal & Child Health Medi-Cal Consolidation Medical Services to Youth in Custody Medicaid Mental Health Services for serious mental illness

**Public Health Laboratory Public Health Nursing Public Health Statistics** Services directed at social determinants of health Solid/Medical Waste **Vector Control** 

#### **Discretionary**

Cannabis Regulation, Education and Prevention

Children's Dental

**Court Appointed Special Advocates** 

Crisis Support for the Uninsured

Developmental Disabilities Planning & Advisory

Food Facilities Grading System

Health Care for Low-Income Uninsured

Health Care for the Homeless

Health Insurance Enrollment

**Housing Support for Homeless** 

**Integrated Health Care Services** 

Intergovernmental Transfer Programs

Medi-Cal Administrative Activities/Targeted Case Management

Office of Homeless Care and Coordination

Pharmaceutical Safe Take Back

Public Health Nursing for foster care youth and abused or neglected adults

School Health Services & Youth Centers

Self-Help and Empowerment

**Vocational Training** 

Nutrition

### **Productivity & Revenue Enhancement Strategies**

### **Resource Leveraging**

Seek opportunities to leverage and maximize all funding sources and internal agency infrastructure

### **Data-driven Decisions**

Use data and Results-Based Accountability framework for decision making and performance measurement

### **Efficient Contracting**

Align agency business processes to reduce time and duplication, and support community-led efforts

### Quality

Quality assurance, quality improvement, and best practices to strengthen core operations to better serve communities

### FY 23-24 Community-Based Organization Contracts

Category		No. of Contracts	Amount
Mental Health		74	\$355.02M
Alameda Health System (AHS)		9	\$95.95M
AHS – Mental Health		1	\$48.01M
AHS — Indigent Health		1	\$39.37M
AHS – Emergency Medical Services		3	\$5.66M
AHS – HIV/AIDS		2	\$0.54M
AHS — Health Care for the Homeless		1	\$0.68M
AHS – Alcohol and Drugs		1	\$1.68M
Alcohol and Drugs		20	\$56.86M
HealthPAC Clinics – Indigent Health		11	\$25.24M
Other CBO Contracts		138	\$69.36M
	TOTAL	252	\$602.43M



12

### FY 23-24 Federal & State Pending Factors

#### **Medi-Cal**

- CalAIM
- Transition to Medi-Cal Managed Care Single Plan
- Coverage expansions
- Public Health Emergency unwinding & re-enrollments

#### Workforce

- Workforce capacity
- Recruitment and retention
- Preparedness and resilience infrastructure

#### **Cross-systems service delivery**

- **CARE Courts**
- Homelessness
- Behavioral health payment reforms
- Data systems integration

Thank you Questions



14